Self-Assessment Survey Total Score

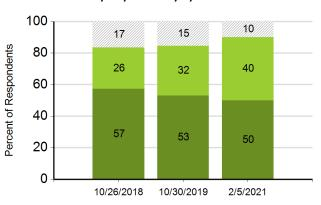
Trapp Elementary School

NCES ID: 063237004999 Rialto, California

Rialto Unified

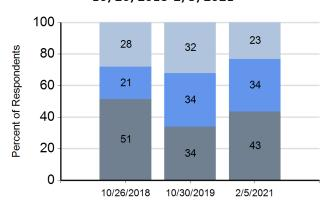
NCES ID: 0632370

School-Wide Current Status Trapp Elementary School 10/26/2018-2/5/2021



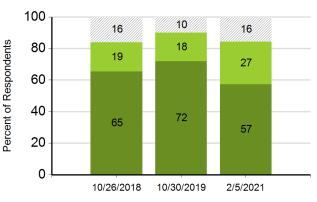
	In Place	Partial	Not
10/26/2018	57%	26%	17%
10/30/2019	53%	32%	15%
2/5/2021	50%	40%	10%

School-Wide Improvement Priority Trapp Elementary School 10/26/2018-2/5/2021



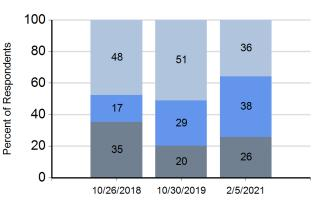
	High	Medium	Low
10/26/2018	51%	21%	28%
10/30/2019	34%	34%	32%
2/5/2021	43%	34%	23%

Non-Classroom Current Status Trapp Elementary School 10/26/2018-2/5/2021



	In Place	Partial	Not
10/26/2018	65%	19%	16%
10/30/2019	72%	18%	10%
2/5/2021	57%	27%	16%

Non-Classroom Improvement Priority Trapp Elementary School 10/26/2018-2/5/2021

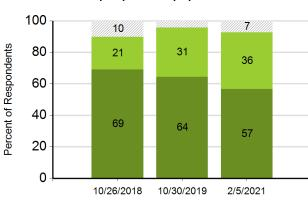


	High	Medium	Low
10/26/2018	35%	17%	48%
10/30/2019	20%	29%	51%
2/5/2021	26%	38%	36%

2/23/2021 12:01:52 PM 1 of 2

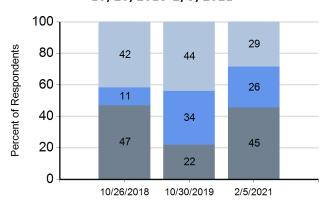
Self-Assessment Survey Total Score

Classroom Current Status Trapp Elementary School 10/26/2018-2/5/2021



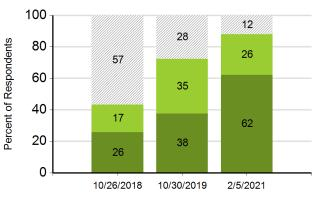
	In Place	Partial	Not
10/26/2018	69%	21%	10%
10/30/2019	64%	31%	4%
2/5/2021	57%	36%	7%

Classroom Improvement Priority Trapp Elementary School 10/26/2018-2/5/2021



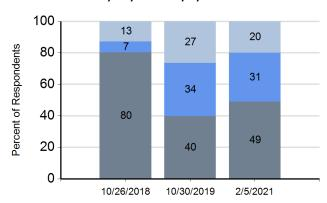
	High	Medium	Low
10/26/2018	47%	11%	42%
10/30/2019	22%	34%	44%
2/5/2021	45%	26%	29%

Individual Current Status Trapp Elementary School 10/26/2018-2/5/2021



	In Place	Partial	Not
10/26/2018	26%	17%	57%
10/30/2019	38%	35%	28%
2/5/2021	62%	26%	12%

Individual Improvement Priority Trapp Elementary School 10/26/2018-2/5/2021



	High	Medium	Low
10/26/2018	80%	7%	13%
10/30/2019	40%	34%	27%
2/5/2021	49%	31%	20%

2/23/2021 12:01:52 PM 2 of 2